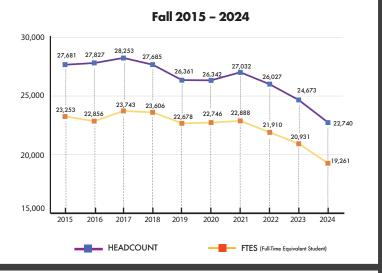
January 2025 VOLUME 66

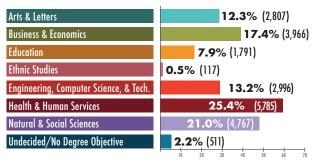
## CAL STATE LA FACTS

#### **HEADCOUNT & FTES**

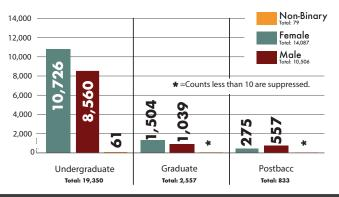
(Full-Time Equivalent Student)



### HEADCOUNT BY COLLEGE (TOTAL: 22,740)



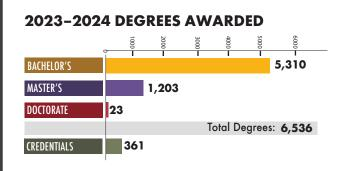
### **HEADCOUNT BY GENDER**



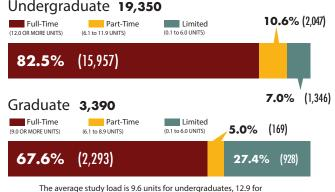
#### **AVERAGE AGE**



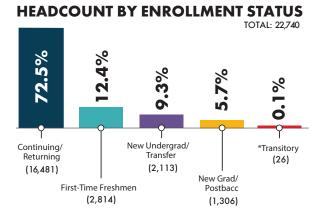
The average age of undergraduates is 23.2, while that of graduates and postbaccalaureates is 31.1. The average for the combined group is 24.5. (As of October 17, 2024.)



### HEADCOUNT BY STUDY LOAD



graduates/postbaccalaureates, and 12.4 overall.



\*Includes high school students taking college course work as well as college students matriculated elsewhere.

### INTERNATIONAL STUDENTS BY COUNTRY OF CITIZENSHIP

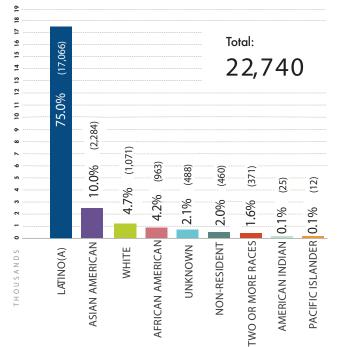
India		157
China		57
Mexico		20
Bangladesh		16
Vietnam		15
Other		195
Т	otal	: 460

Students with F, J, or other visa.

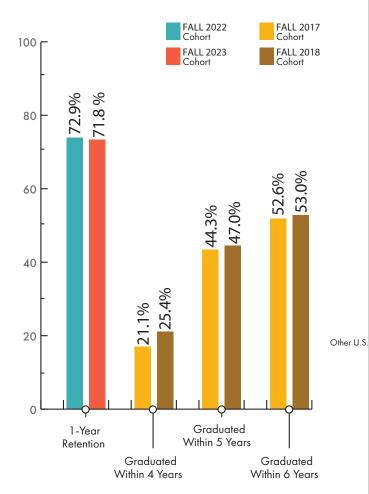
# CAL STATE LA FACTS

### January 2025 VOLUME 66

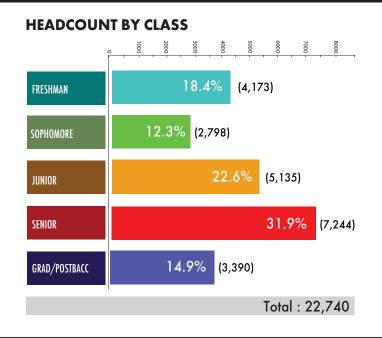
## **HEADCOUNT BY RACE/ETHNIC GROUP**



The race/ethnic categories were determined by the federal guidelines.



### **RETENTION AND GRADUATION RATES**

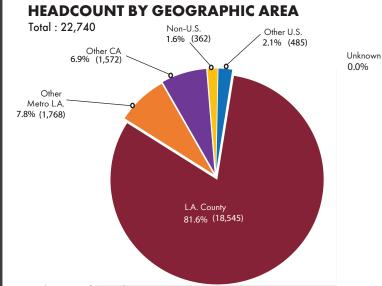


## LARGEST ENROLLED UNDERGRADUATE PROGRAMS

BS Business Administration	3,141
BA Psychology	1,593
BA Criminal Justice	1,264
BA Child Development	977
BS Biology	973

### LARGEST ENROLLED GRADUATE PROGRAMS

MSW Social Work	282
MS Counseling	266
MBA ·····	193
MS Computer Science	134
MS Nursing	110



Based on Institution of Origin code